

FEATURES:

- Architectural linear luminaire with direct or direct/indirect distribution.
- ✓ Light source: LED board (5.5"/11"/22"/24").
- ✓ Even illumination is provided by variety of high efficiency optic lenses.
- ✓ Available for row mounted installations in various lengths.
- Suitable for suspended, wall mounted installations.
- Extruded aluminum body comes with white, black or grey finishes.
- Also available with various custom color options.
- ✓ LED Strips are rated for 60,000hrs. L80 with +90 CRI.
- ✓ Has a proven record in office, commercial and retail installations.
- Custom modifications are available.
- ✓ ED luminaires are certified to CSA and UL Standards.

reinventlight

SPECIFICATION:

ED VECTOR5+	SIZE	SOURCE -	RADIANCE	VOLTAGE -	DRIVER	MOUNTING -	LENS -	FINISH —	- CCT	OPTIONS .
Enter the Producct Code into the boxes above.										

SIZE	SOURCE	RADIANCE
Feet	5W/Ft LED	D - Even(50%Down/50%Up)

10W/Ft LED UD - Uneven(70%Down/30%Up) DD - Direct (100%Down) 15W/Ft LED ☐ ID - Indirect (100%Up)

*Light Distribution.

FINISH

☐ WH - White

VOLTAGE 120V

277V 347V*

*Not available for all configurations.

DRIVER

ST - Standard (Non-Dimming)

DL - 0-10V Dimming (1%) DA - DALI

BT - Bluetooth

EC - Emergency Circuit

EM - Emergency**

* Please specify dimming method. **Battery Pack per 4Feet section

MOUNTING

S4-Suspension 4Feet

S6-Suspension 6Feet

S Feet*

WM - Wall Mount WF - Wall Flush

*Please specify required Length.

LENS

OP - Opal

PR - Prismatic

BK - Black GR - Grev

CF - Custom RAL#

CCT

30K/90CRI - 3000Kelvin

35K/90CRI - 3500Kelvin

40K/90CRI - 4000Kelvin

RGBW*

☐ TW - Tunable White** (2700K-6500K)

*Available with Dali, DMX or Bluetooth controls.

**Available with 0-10V,Dali or Bluetooth controls.

OPTIONS

■ No Options*

☐ DR - Damp Rated

DC - Dual Circuit**

DOS - Daylight & Occupancy Sensor

*Leave Empty.

Down /Up Control separately *Combination example (DR/DOS).

LUMEN OUTPUT W/Ft:

Watts	30K	35K	40K
5W	535 lm	550 lm	565 lm
10W	1070 lm	1100 lm	1130 lm
15W	1610lm	1650 lm	1690 lm











Declare.

Project: Type:

905-830-0339 / 1-800-667-9281

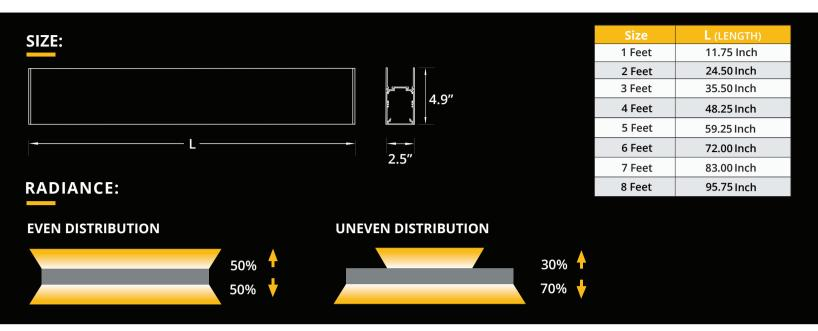


info@edisonlighting.ca

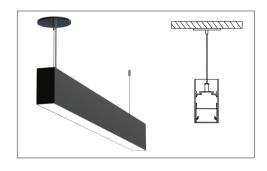


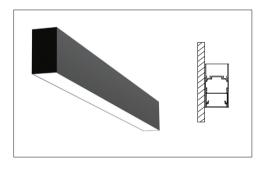
www.edisonlighting.ca





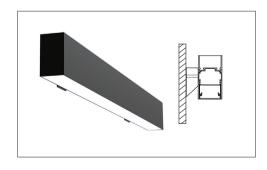
MOUNTING:





SUSPENDED

WALL FLUSH



WALL MOUNT

90° LEFT/90° RIGHT WITH