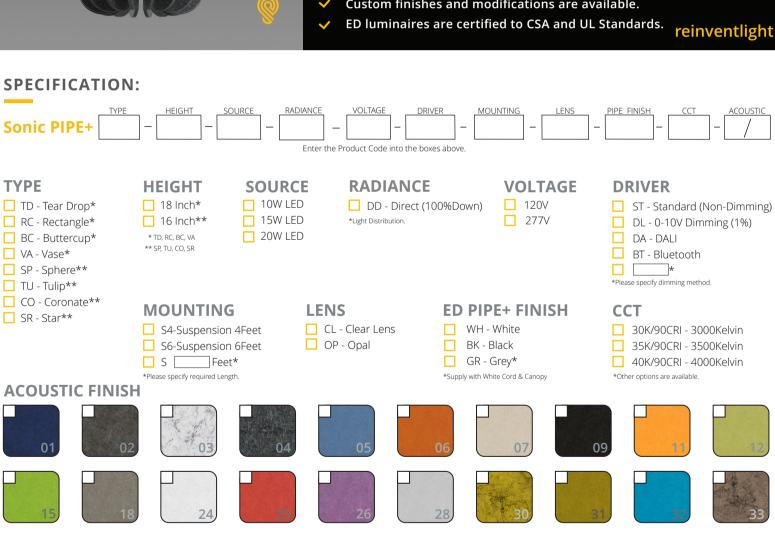




## **FEATURES:**

- Architectural acoustic luminaire with direct lighting distribution.
- Light source: COB LED.
- High efficiency integral reflector combined with opal lens insert provides excellent lighting distribution.
- Extruded aluminum body comes with built-in-driver and available in white, black or grey finish.
- Removable fin shaped Eco-Felt Baffles are attached to the top and face plate.
- Available in two standard sizes with various baffle shapes.
- Class1 Fire rated with 0.7 Noise Reduction Coefficient/1" Acoustic.
- LED Spot is rated for 60,000hrs. L70 with +90 CRI.
- Suitable for suspended installations.
- Custom finishes and modifications are available.



## LUMEN OUTPUT:

Watts	30K	35K	40K
10W	930 lm	950 lm	990 lm
15W	1395 lm	1425 lm	1475 lm
20W	1860 lm	1900 lm	1940 lm















905-830-0339 / 1-800-667-9281



info@edisonlighting.ca




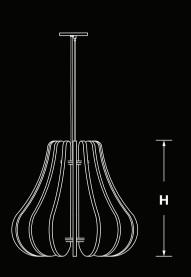
www.edisonlighting.ca



## SIZE:

Туре	Height	Width
Tear Drop - TD	*	18.00 Inch
Rectangle - RC	18.00 Inch	
Buttercup - BC	(17.75 Inch)	
Vase - VA		
Sphere - SP	**	24.00 Inch
Tulip - TU	16.00 Inch	
Coronate - CO	(15.75 Inch)	
Star - SR		





## **TYPES:**



TD-Tear Drop \*



RC-Rectangle \*



BC-Buttercup \*



VA-Vase \*



SP-Sphere \*\*



TU-Tulip \*\*



CO-Coronate \*\*



SR-Star \*\*