

ED MAR+

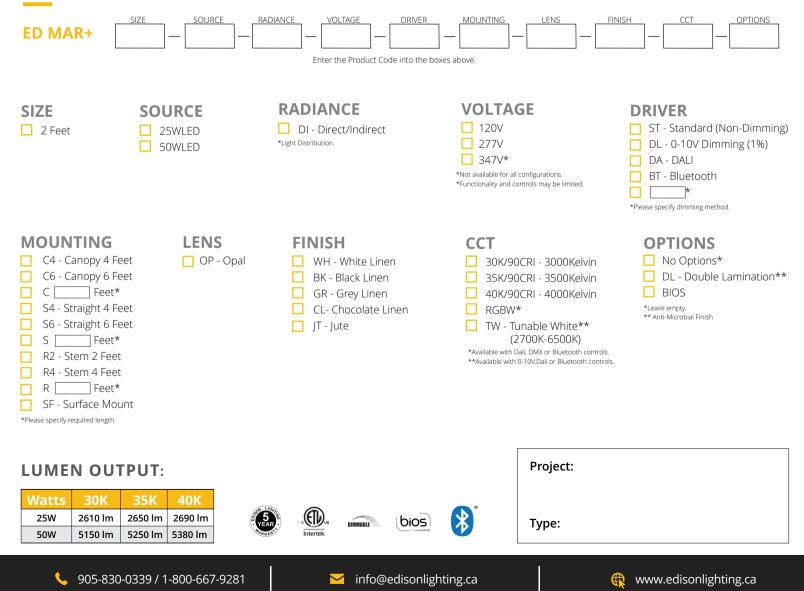


FEATURES:

- Architectural luminaire with direct/indirect light distribution.
- Light source: LED Boards (5.5"/11"/22").
- Luminaire shade combines polyester fabric fused to an acrylic sheet creating a soft and diffused illumination with built-in-driver.
- Double laminated finish includes 2nd outer layer of clear acrylic for improved wipe-down and reduced dirt accumulation.
- Suitable for surface-mounted or suspended installations.
- Proven record in hospitality, long term facilities and healthcare projects.
- LED Boards are rated for 60,000hrs. L80 with +90 CRI.
- Custom modifications are available.
- ED luminaires are certified to CSA and UL Standards.

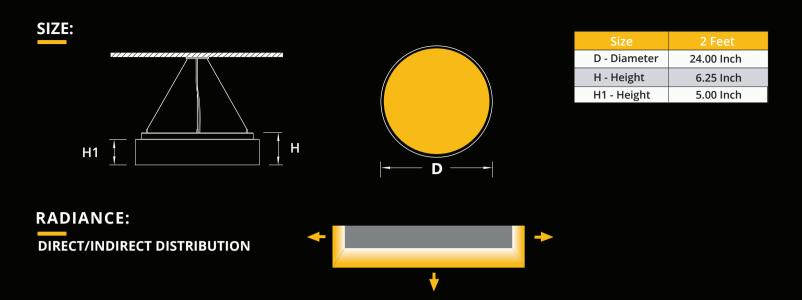
reinventlight

SPECIFICATION:





ED MAR+



MOUNTING:



SUSPENDED - (C) CANOPY



SUSPENDED - (S) STRAIGHT




SUSPENDED - (R) STEM




SURFACE MOUNT - (SF)

SHADE FINISHES:



BLACK LINEN



GREY LINEN



CHOCOLATE LINEN



JUTE

905-830-0339 / 1-800-667-9281 ٩.

➤ info@edisonlighting.ca

www.edisonlighting.ca R