

FEATURES:

- Architectural linear luminaire with direct or direct/indirect distribution.
- Light source: LED board (5.5"/11"/22"/24").
- Even illumination is provided by variety of high efficiency optic lenses.
- Available for row mounted installations in various lengths.
- Suitable for surface, suspended, recessed and damp area installations.
- Extruded aluminum body comes with white, black or grey finish.
- Also available with various custom color options.
- LED Strips are rated for 60,000hrs. L80 with +90 CRI.
- Has a proven record in office, commercial and retail installations.
- Custom modifications are available.
- ED luminaires are certified to CSA and UL Standards.

reinventlight

SPECIFICATION: SOURCE

RADIANCE VOLTAGE DRIVER MOUNTING LENS FINISH OPTIONS CCT **ED VECTOR+** Enter the Product Code into the boxes above.

S	ΙZ	E		
			Feet	

SOURCE

5W/FT LED

☐ 7W/FT LED

10W/FT LED

RADIANCE

DD - Direct (100%Down)

□ ID - Indirect (100%Up)**

☐ UD - Uneven (70%Down/30%Up)**

VOLTAGE

120V

277V 347V*

*Not available for all configurations.

DRIVER

ST - Standard (Non-Dimming)

DL - 0-10V Dimming (1%)

DA - DALI

BT - Bluetooth

EC - Emergency Circuit

■ EM - Emergency**

MOUNTING

S4-Suspension 4Feet

☐ S6-Suspension 6Feet

□ S Feet*

WM - Wall Mount

WF - Wall Flush

SF - Surface Mount RT - Recessed Trimless

*Please specify required Length.

OP - Opal

LENS

WW - Wall Wash

PR - Prismatic

☐ BL - Black Lens

☐ AR - Aluminum Reflector* * Available for 4Feet only (Actual length included).

FINISH

WH - White

BK - Black

GR - Grey

CF - Custom RAL#

CCT

30K/90CRI - 3000Kelvin

35K/90CRI - 3500Kelvin

40K/90CRI - 4000Kelvin

RGBW*

■ TW - Tunable White** (2700K-6500K)

*Available with Dali, DMX or Bluetooth controls

**Available with 0-10V,Dali or Bluetooth controls

OPTIONS

■ No Options*

DR - Damp Rated

DC - Dual Circuit**

DOS - Daylight & Occupancy Sensor

*Leave Empty.

Down /Up Control separately. *Combination example (DR/DOS).

LUMEN OUTPUT W/Ft:

Watts	30K	35K	40K
5W	515 lm	525 lm	535 lm
7W	720 lm	735 lm	750 lm
10W	1030lm	1050 lm	1080 lm











Declare.

Project: Type:



905-830-0339 / 1-800-667-9281



info@edisonlighting.ca



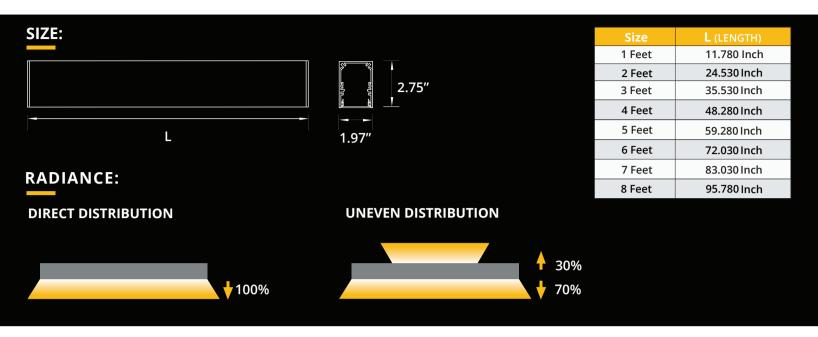
www.edisonlighting.ca

^{*}Light Distribution

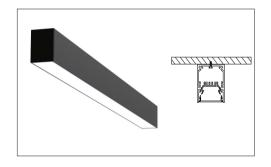
^{**}Not available for Surface Mount Configuration.

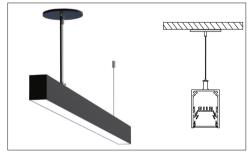
^{*} Please specify dimming method. **Battery Pack per 4Feet section.

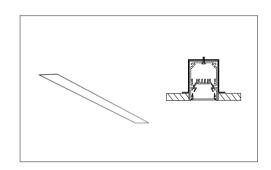




MOUNTING:



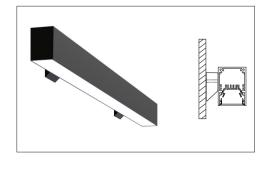


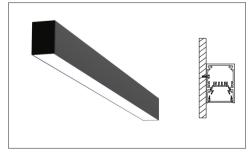


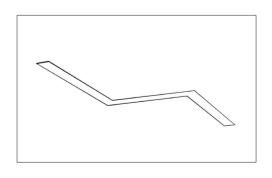
SURFACE MOUNT

SUSPENDED

RECESSED TRIMLESS







WALL MOUNT

WALL FLUSH

90° LEFT/90° RIGHT

905-830-0339 / 1-800-667-9281



info@edisonlighting.ca



www.edisonlighting.ca