

## **FEATURES:**

- Architectural luminaire with direct or direct-indirect distribution.
- Light source: LED board (5.5"/11"/22"/24").
- Diffused illumination is provided by high efficiency frosted opal lens.
- Suitable for surface, suspended and recessed installations.
- Extruded aluminum body comes with white, black or grey finish.
- Also available with custom color options.
- LED Strips are rated for 60,000hrs. L80 with +90 CRI.
- Has a proven record in office, commercial and retail installations.
- Custom modifications are available.
- ED luminaires are certified to CSA and UL Standards.

reinventlight

SPECIFICATION:						
ED CROSS+	ZE SOURCE -	RADIANCE VOLTAGE — Enter the Product Code	DRIVER MOUNTING LENS into the boxes above.	FINISH CCT OPTIONS  — OPTIONS		
SIZE  2 Feet  3 Feet  4 Feet  * Specify required length.  ** Custom angles are available.	SOURCE  25WLED  50WLED  75WLED*  * Available for 3 & 4 Feet.	VOLTAGE  120V 277V 347V* *Not available for all configurations.	RADIANCE  DD - Direct (100%Down)  ID - Indirect (100%Up)**  UD - Uneven(70%Down/30% *Light Distribution. **Suspended Configuration only.	DRIVER  ST - Standard (Non-Dimming) DL - 0-10V Dimming (1%) DA - DALI DA - DALI * Please specify dimming method (ELV).		
MOUNTING  S4-Suspension 4Feet  S6-Suspension 6Feet  S Feet*  WM - Wall Mount  SF - Surface Mount  RT - Recessed Trimles  *Please specify required Length.	LENS  OP - Opal	FINISH  WH - White BK - Black GR - Grey CF - Custom RAL#	GCT  30K - 3000Kelvin/90CRI 35K - 3500Kelvin/90CRI 40K - 4000Kelvin/90CRI TW - Tunable White** (2700K-6500K)  *Other options are available. **Available with Dali controls.	OPTIONS  No Options* DS-Daylight Sensor DC - Dual Circuit** OS - Occupancy Sensor DOS - Daylight & Occupancy Sensor *Leave Empty. **Down /Up Control separately.		

## **LUMEN OUTPUT:**

Watts	30K	35K	40K
25W	2610 lm	2650 lm	2690 lm
50W	5150 lm	5250 lm	5380 lm
75W	7720 lm	7875 lm	8030 lm















**\** 905-830-0339 / 1-800-667-9281

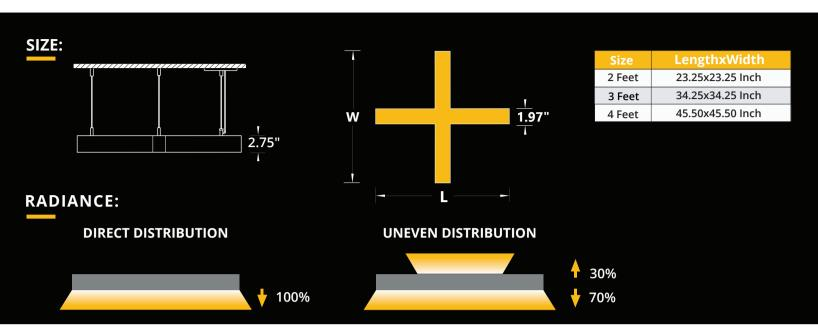


info@edisonlighting.ca




www.edisonlighting.ca





## **MOUNTING:**



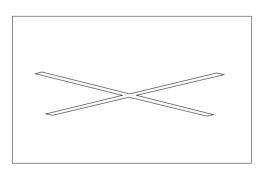
**SURFACE MOUNT** 



**SUSPENDED** 



**WALL MOUNT** 



**RECESSED TRIMLESS**