

## **FEATURES**:

- Architectural linear luminaire with direct or direct/indirect distribution.
- Light source: LED board (5.5"/11"/22"/24").
- Even illumination is provided by variety of high efficiency optic lenses.
- Available for row mounted installations in various lengths.
- Suitable for surface, suspended, recessed and damp area installations.
  - Extruded aluminum body comes with white, black or grey finish.
- Also available with various custom color options.
- LED Strips are rated for 60,000hrs. L80 with +90 CRI.
- Has a proven record in office, commercial and retail installations.
- Custom modifications are available.
- ED luminaires are certified to CSA and UL Standards.

reinventlight

SPECIFICATION:					
ED VECTOI	R+ SIZE	SOURCE RADIANCE VOLTAGE —	DRIVER MOUNTIN	IG LENS —	FINISH CCT OPTIONS  — — — —
Enter the Product Code into the boxes above.					
SIZE Feet	SOURCE  5W/Ft LED  7W/Ft LED  10W/Ft LED	RADIANCE  DD - Direct (100%Down)  ID - Indirect (100%Up)**  UD - Uneven(70%Down/30%Up)**  *Light Distribution.  **Not available for Surface Mount Configuration.	VOLTAGE  ☐ 120V ☐ 277V ☐ 347V* *Not available for all configurations.	DRIVER  ST - Standard  DL - 0-10V Dimi  DA - DALI  WZ - Wiz***  EC - Emergency  * Please specify dimming method **Battery Pack per 4Feet section ***Remote driver only.	S Feet* WM - Wall Mount WF - Wall Flush Circuit SF - Surface Mount y** RT - Recessed Trimless  #Please specify required Length.
LENS  OP - Opal WW - Wall W PR - Prismati BL - Black Le AR - Aluminu * Available for 4Feet only (A	ic ens um Reflector*	FINISH  WH - White BK - Black GR - Grey CF - Custom RAL#	30K - 3000Kelvin/9 35K - 3500Kelvin/9 40K - 4000Kelvin/9 RGBW TW - Tunable White (2700K-6500K *Other options are available. **Available with 0-10V,Dali or Bluetoc	OCRI OCRI OCRI OCRI  2**  C)  *Le oth controls.	PTIONS  No Options* DR - Damp Rated DS - Daylight Sensor DC - Dual Circuit** OS - Occupancy Sensor DOS - Daylight & Occupancy Sensor ave Empty. Down /Up Control separately. *Combination example (DR/DS).
LUMEN OUTPUT W/Ft: Watts 30K 35K 40K				Project:	

515 lm

720 lm

1030lm

5W

7W

10W

905-830-0339 / 1-800-667-9281

535 lm

750 lm

1080 lm

525 lm

735 lm

1050 lm

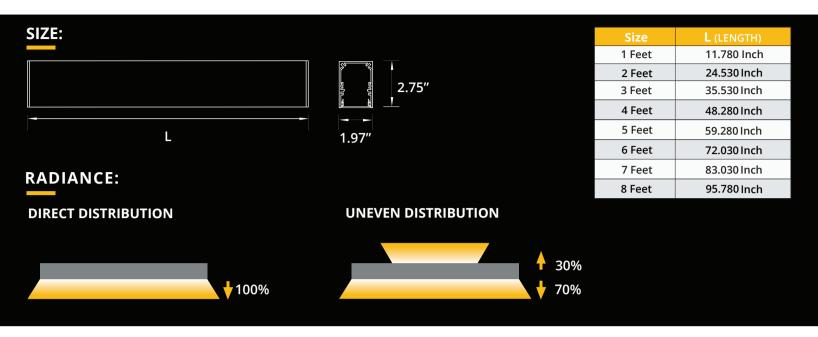
info@edisonlighting.ca



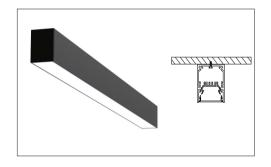
Type:

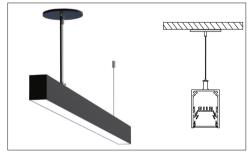
www.edisonlighting.ca

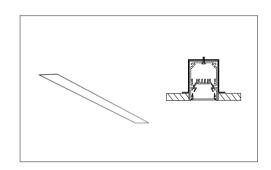




## **MOUNTING:**



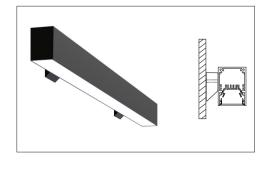


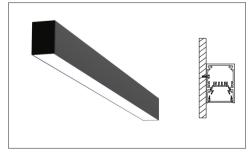


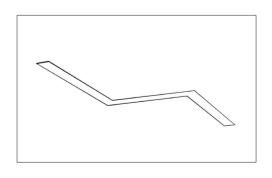
**SURFACE MOUNT** 

**SUSPENDED** 

**RECESSED TRIMLESS** 







**WALL MOUNT** 

WALL FLUSH

90° LEFT/90° RIGHT

905-830-0339 / 1-800-667-9281



info@edisonlighting.ca



www.edisonlighting.ca